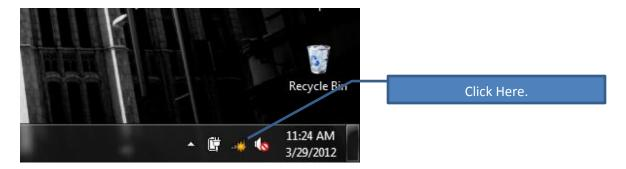
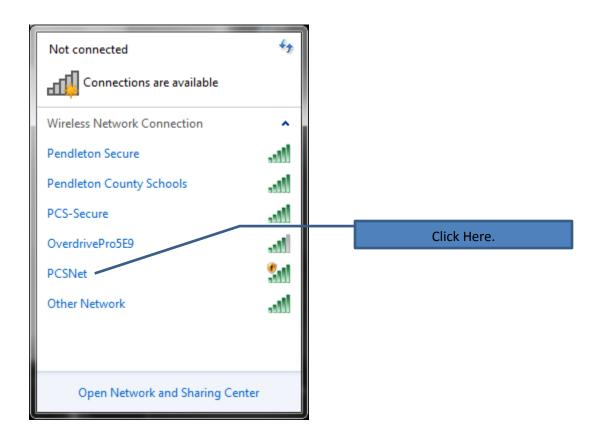
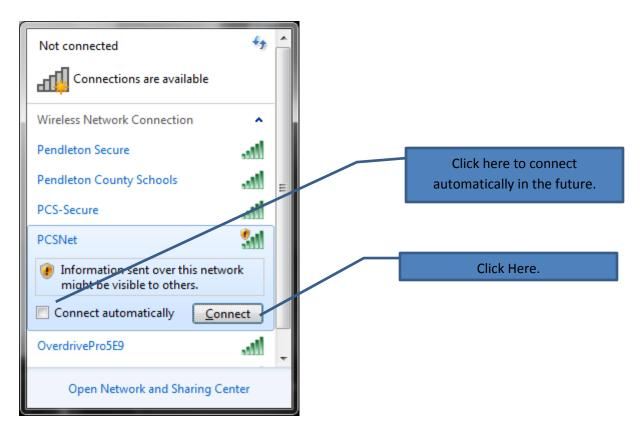
Connecting Your Personal Laptop To PCSNet



Click the wireless icon in the status bar.

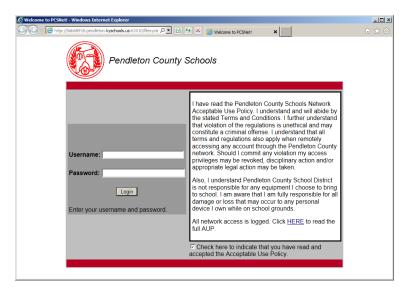


The above window will appear, and then click the "PCSNet" network.



If you wish to connect automatically when the network is in range, check the box next to "Connect automatically". Click the "Connect" button.

Open Internet Explorer. You will then be presented with the following login page.



Enter your username and password. The same username and password you use to login to a district computer. Read the AUP, and check the box stating you agree to the terms and conditions. Click the "Login" button. After a successful login, you be connected to the network and the Pendleton County homepage will be displayed in your browser.